

MOD 6 – ASSEMBLY INSTRUCTIONS Parts List

- A 4 x Main Beams, scarfed one end, pre-drilled –2.43mtrs Length
- **B** 2 x Extension Boards 2.16mtrs Length
- **C** 10 x Cross Rafter, scarfed both ends 2.7mtrs Length
- **D** 4 x Posts Notched and Pre-Drilled 2.4mtrs Length
- **E** 4 x Centre Posts Notched 2.4mtrs Length
- F 20 x Struts Pre-Drilled
- **G** 40 x Angle Brackets
- **H** 4 x Coach Bolt Sets (bolt, washer and nut)
- I 240 x Wood Screws (for angle brackets) 25mm xNo.8
- J 40 x Wood Screws (for struts) 50mm x No.8
- K 4 x 'T' Brackets plus non-recessed, self-tapping screws
- L 8 x Post Fixings (Spike, Concrete-In or Bolt-Down incl. ankerbolts)



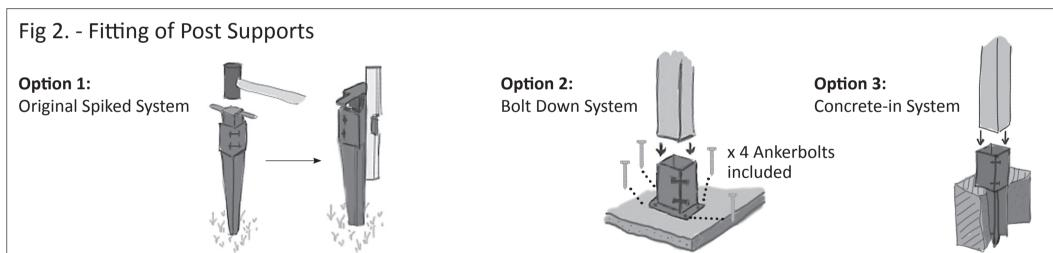


Fig 3. - Marking Out Post Positions

With a measure make sure lines A and B are the same length.

* N.B.: Please take measurement dimensions to CENTRE of post fixings.

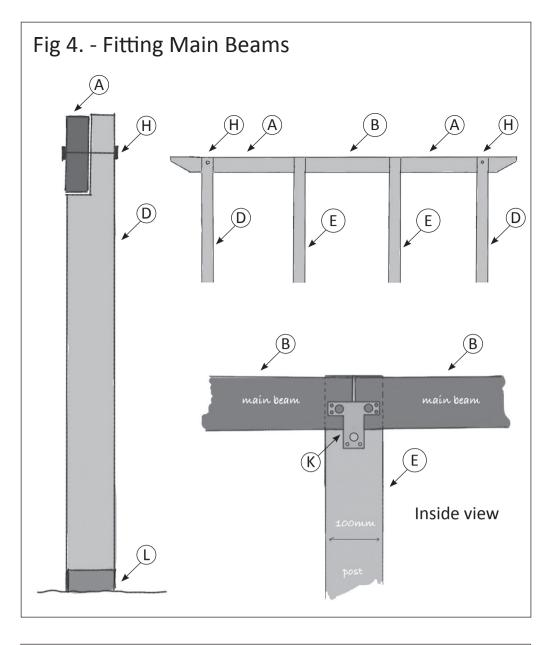
2160mm

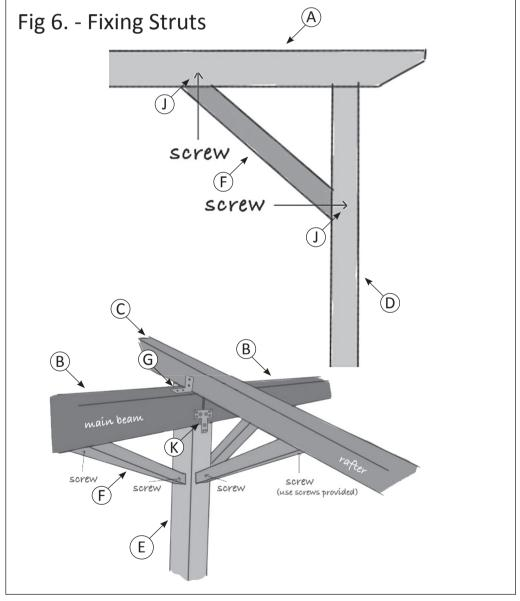
A B

A B

A B

2160mm





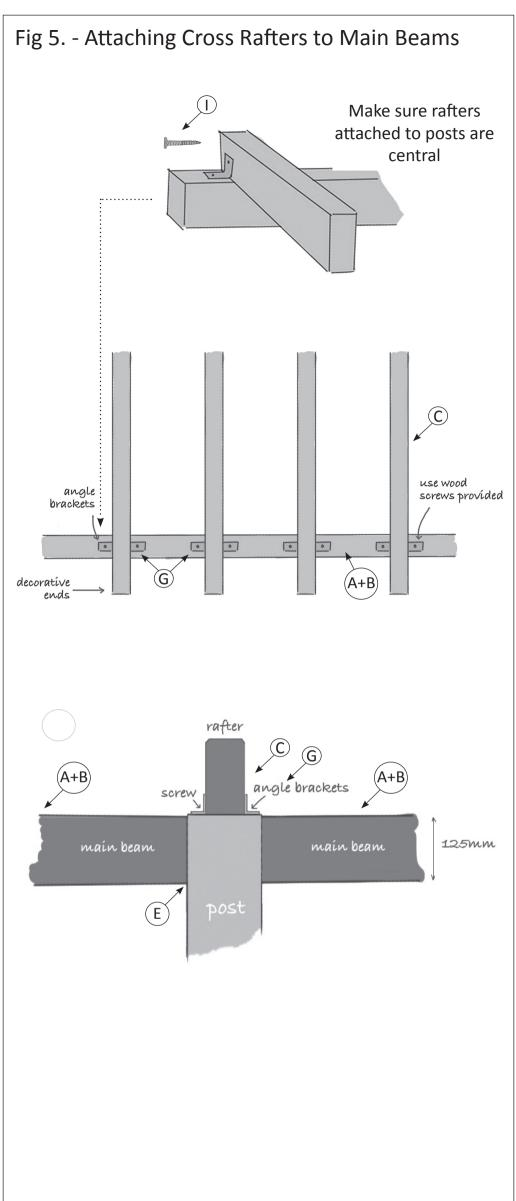


Fig 7. - Finish

As some of the screws & bolts may have become loose during assembly, it is important to re-check that they are tight and ensure they are securely fastened.